

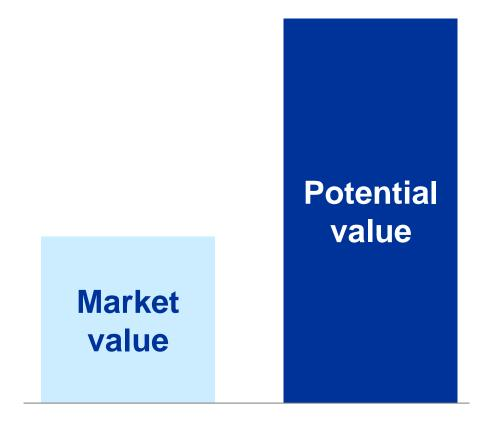
Unlocking Japanese Corporate Value

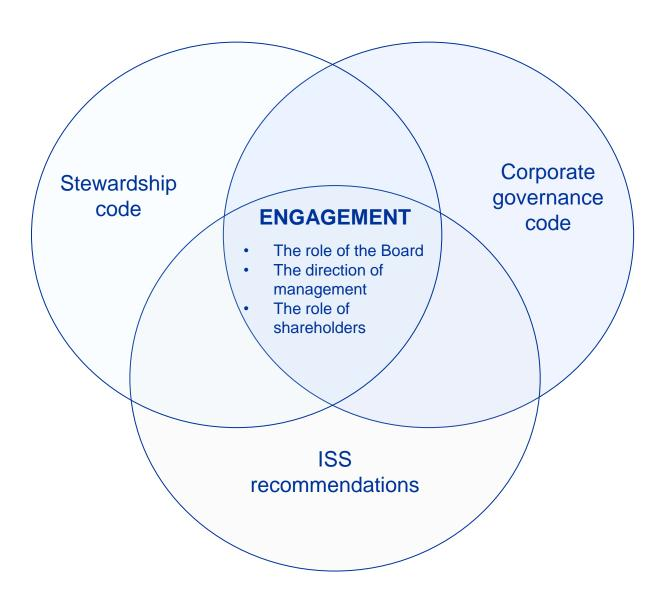
The road to a more efficient business model

23rd March 2016

www.oldfieldpartners.com

What will unlock the value?



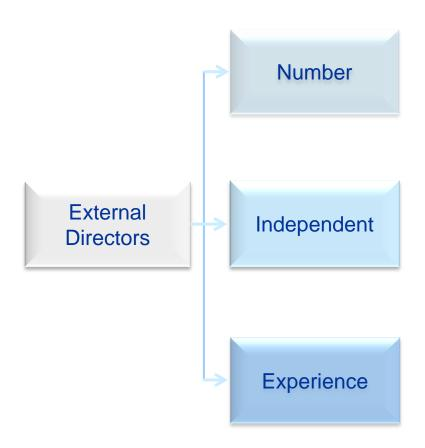


1. Direction of management

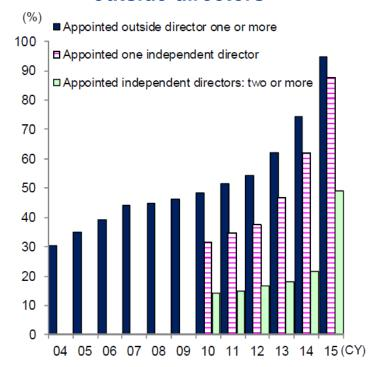
2. Engagement with investors

3. Improve capital efficiency and shareholder returns

The role is defined and the structure is changing

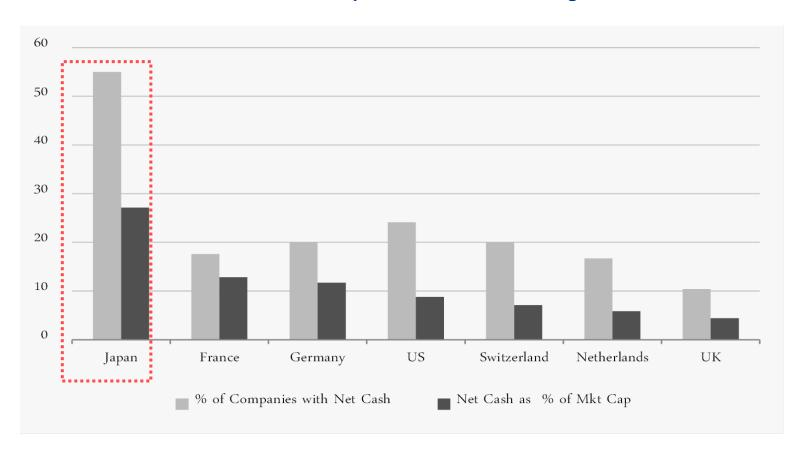


Companies appointing independent outside directors



Note: TSE1 firms; as of 1 August 2015 Source: MUMSS, from Japan Association of Corporate Directors materials.

Non-financial Companies: Net Cash Holdings



Source: Bloomberg, company data and Jefferies estimates. Data for Japan is for companies within the TOPIX Index. *Non-financial Companies.

Effectiveness of the Board

- Is there operational transparency?
- Is there balance sheet efficiency?
- Are shareholder returns improving?

Domestic investor pressure increasing, tangible improvement required



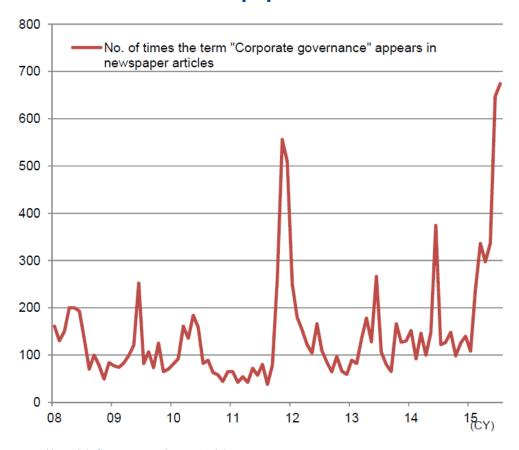


Role of shareholders

Engage with the board and management to:

- Increase transparency
- Increase capital efficiency
- Raise shareholder returns

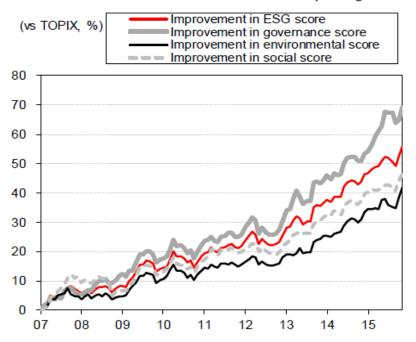
Use of the term "corporate governance" in newspaper articles



Note: July figure covers data to 28 July. Source: MUMSS, from Nikkei Telecon data.

Environmental, social and governance

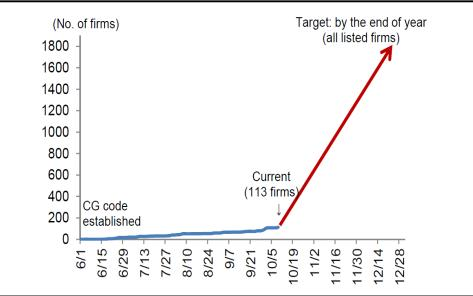
Cumulative returns over time for stocks with improving scores



Notes: Universe is TOPIX constituents. Figure shows cumulative returns for stocks whose scores improved in each year. We select stocks whose scores improved each year by obtaining scores as of the start of each year and comparing them to scores in the previous year. Sources: Bloomberg, QUICK, SMBC NIKKO

- Higher ESG score reduces risk, improves long-term returns
- GPIF requires signatory of the United Nations Principles for responsible Investing
- Increasing attention by Japanese investors

Figure 1: Number of firms disclosing the new items required in the revised corporate governance report format



Note: TSE1-listed firms; data as of 9 October 2015

Source: MUMSS, from TSE Corporate Governance Reports

- Companies must produce corporate governance reports
- Must comply with the Corporate Governance Code or explain why not
- Accelerated change

Important, but not sufficient

What we look for

- Under-valued
- Under-researched
- Out of favour, neglected or misunderstood
- Improving governance

Where does it lead?

Attractively valued companies with:

- Good management
- Balance sheet strength
- Improving shareholder returns

Portfolio holdings

Portfolio holdings

Company	ROE<5%	≥2 outside directors	Shareholder returns	Net cash	Potential for restructuring equity holdings	Included in JPX Nikkei 400 Index
Chubu Electric Power		✓	✓			
Dai Nippon Printing	✓	✓		✓	\checkmark	
Dai-ichi Life	✓	✓		N/A	✓	✓
Denso		✓	✓	✓	✓	✓
Fukuda Denshi	✓			✓	✓	
Hitachi		\checkmark			✓	✓
Isetan Mitsukoshi	✓		✓			
JR East		\checkmark	✓			✓
Komatsu		\checkmark	✓			✓
Kyocera		✓		✓	✓	✓
Mitsubishi Corp.		✓	✓	N/A	✓	✓
MUFG		✓	✓	N/A	✓	✓
Nintendo	✓			✓		
Nitto Kohki		\checkmark		✓		
Nishimatsu Constr.		✓	✓		✓	
Nomura		✓	✓	N/A	\checkmark	✓
NTT		✓	✓		✓	✓
Secom		✓		✓	✓	✓
Sekisui House		✓	✓	Χ	✓	✓
Seven & I		✓		✓		✓
SMFG		✓	✓	N/A	✓	✓
TBS	✓				✓	
Toyota		✓	✓	✓	✓	✓
Ushio	✓	✓	✓	✓	✓	

Source: Oldfield Partners.

Company description

Holdings	Industry	Trailing P/BV	Trailing ROE	Net Debt (Cash)/Equity%
Chubu Electric	Utility	0.8	9.3	146
Dai Nippon	Electrical Machinery	0.7	3.0	(0)
Dai-ichi Life	Insurance	0.8	5.4	0
Denso Corp	Transportation Equipment	1.4	9.3	(17)
East Japan Railway	Land Transportation	1.9	9.1	127
Fukuda Denshi	Electrical Machinery	1.0	8.8	(26)
Hitachi	Electrical Machinery	1.1	8.7	26
Isetan Mitsukoshi	Retail	1.1	6.3	19
Komatsu	Machinery	1.2	9.4	26
Kyocera	Electrical Machinery	0.9	5.8	(18)
Mitsubishi Corp	General Trading Company	0.6	5.6	85
Mitsubishi UFJ	Bank Holding Company	0.7	7.4	0
Nintendo	Electronic Games	1.7	3.4	(78)
Nishimatsu Constr.	Construction	0.9	7.5	19
Nitto Kohki Co	Machinery	1.2	7.6	(52)
Nomura	Bank Holding Company	0.9	10.0	0
NTT	Information and Communication	1.2	6.9	30
Secom	Security Services	2.2	9.4	(31)
Sekisui House	Construction/Housing	1.4	10.4	25
Seven & I Holdings	Diversified Retail	2.1	7.7	(8)
Sumitomo Mitsui	Bank Holding Company	0.7	7.8	0
Tokyo Broadcasting	Media	0.8	2.7	(2)
Toyota	Transportation Equipment	1.4	14.2	(15)
Ushio Inc	Electrical Machinery	1.0	6.0	(27)
Portfolio weighted average		1.2	7.7	9.6
TOPIX		1.3	8.4	38

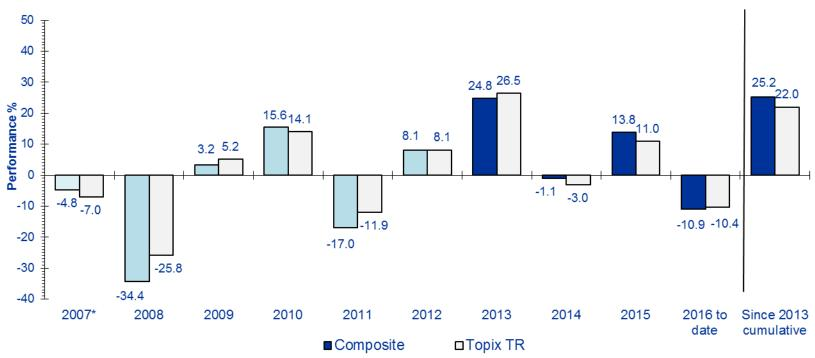
Per share data as at 31st December 2015. Source: Oldfield Partners, Bloomberg consensus numbers.

Overstone Japanese Equity Fund

- An Irish listed Qualifying Investor Alternative Investment Fund.
- AIFM Oldfield Partners.
- The custodian, depositary and fund administrator Northern Trust.
- Auditor Deloitte.
- UK reporting fund status.
- Overstone investment management fees 1.25% per annum, reduced to 0.9% for institutional investors (>US\$3m).
- Other expenses (including legal, custody, administration, depositary) capped at 0.35% per annum. TER capped at 1.60% or 1.25% for institutional investors (>US\$3m).
- Daily dealing.
- Minimum investment is €100,000.

Performance summary





Since January 2013 Robert White and Juliet Marber have worked together in managing the Japanese strategy.

 $Supplemental\ Information-this\ performance\ information\ is\ supplemental\ to\ the\ GIPS @\ compliant\ presentation\ and\ is\ for\ reference\ only.$

Performance data as at 29th February 2016. Source: Oldfield Partners, Bloomberg and MSCI @.

*Inception of composite 1st October 2007. Performance for 2007 represents the period from inception to 31st December 2007 only.

GIPS ® is a registered trademark of the CFA Institute. Please refer to disclosure on page 20.

Performance – Japanese Equity Composite

Oldfield Partners

Japanese Equity Composite 1 October 2007 through 29 February 2016 Reported in US Dollar terms

Calendar year	Composite gross of fees (%)	Composite net of fees (%)	TOPIX (TR) (%)	Composite gross 3-Yr St Dev (%)	TOPIX (TR) 3-Yr St Dev (%)	No. of portfolios in composite	Composite dispersion (%)	Total composite assets (\$m)	Total firm assets (\$m)
2007* 2008 2009 2010 2011 2012 2013 2014 2015 2016 to date 3yrs per annum	-4.8% -34.3% 3.2% 15.6% -16.7% 8.1% 24.8% -1.1% 13.9% -10.9%	-4.8% -34.4% 3.2% 15.6% -17.0% 8.1% 24.8% -1.1% 13.8% -10.9%	-7.0% -25.8% 5.2% 14.1% -11.9% 8.1% 26.5% -3.0% 11.0% -10.4%	3-Yr St Dev (%) 17.7% 15.5% 14.5% 12.5% 12.1%	3-Yr St Dev (%) 16.7% 13.9% 14.3% 12.7% 12.8%	1 1 1 1 1 1 1 1 1 1 1 1 1 1 1 1 1 1 1	(%) N/A N/A N/A N/A N/A N/A N/A N/A	assets (\$m) 3 3 4 5 9 8	2652 1586 2567 3400 4236 5697 6602 5155 4246 3902
5yrs per annum Since inception per annum Since inception cumulative	1.8% -2.0% -15.7%	1.7% -2.1% -16.2%	1.9% -0.5% -3.8%						

^{*}Inception of composite 1st October 2007. Performance for 2007 represents the period from inception to 31st December 2007.

Disclosures

Compliance statement

Oldfield Partners LLP claims compliance with the Global Investment Performance Standards (GIPS®) and has prepared and presented this report in compliance with the GIPS standards. Oldfield Partners LLP has been independently verified for the periods 1st January 2001 to 31st December 2014. The verification reports are available upon request. Verification assesses whether (1) the firm has complied with all the composite construction requirements of the GIPS standards on a firm wide basis and (2) the firm's policies and procedures are designed to calculate and present performance in compliance with the GIPS standards. Verification does not ensure the accuracy of any specific composite presentation.

Definition of the firm

Odilidiel Partners LLP is an independent investment management firm established in December 2004, authorised by the FCA in January 2005, and beginning operations in March 2005. For the purposes of compliance with GIPS, the firm is defined as all assets managed by Odfield Partners LLP. The firm also includes assets that were previously managed by Alta Advisers Ltd and were subsequently transferred to Oldfield Partners LLP. The historical performance record from Alta Advisers Ltd and were subsequently transferred to Oldfield Partners LLP.

List of composite

A complete listing and description of all composites is available on request.

Composite description

The Japanesse Equit Companies in Japan. There is no minimum account size and the benchmark for this composite is the TOPIX index, calculated on a total return basis.

The composite was created in October 2007.

Ex-post standard deviation

The three year annualised standard deviation measures the variability of the composite and the benchmark returns over the preceding 36 months. Standard deviation measures are not required for periods prior to 2011.

Fees

Gross of fees performance is calculated gross of investment management fees and as a rule net of custodial and administrative fees. Net of fees performance is presented net of actual investment management fees. Investment advisory fees are described in Oldfield Partners LLP's Form ADV Part 2A.

Fee schedule

Oldfield Partners LLP currently charges a standard management fee of 1.25% per annum

Currency of results

The results are presented in US Dollar terms.

Exchange rates

Sources of exchange rates and share prices may differ between the benchmark and the individual portfolios contained within the composite.

Composite dispersion

Composite dispersion is only calculated if there are more than five accounts included in the composite for the full year. Dispersion is calculated as the highest return achieved for an account included in the composite minus the lowest return achieved for an account included in the composite. The calculation uses the gross of fees annual returns.

Leverace/Derivatives

The portfolios contained in this composite do not use leverage or derivatives.

Withholding and capital gains taxes

Performance of the composite is calculated net of all non-recoverable withholding taxes and where applicable, net of capital gains taxes.

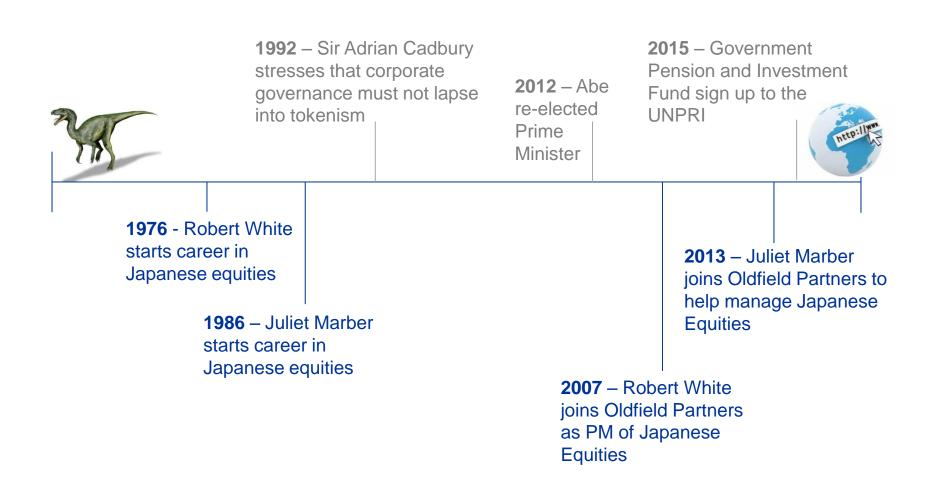
Additional information

Policies for valuing portfolios, calculating performance and preparing compliant presentations are available upon request

Disclaimer

Source: Oldfield Partners LLP, Bloomberg and MSCI ©. The degree of underperformance in the future may be as great as or greater than the degree of past outperformance. Investments values may fall and investors may not get back the amount they invest. Income from investments may fluctuate, and both the value of and the income from investments may be adversely affected by exchange rate movements. © Oldfield Partners LLP 2016. This publication has been issued and approved for private circulation only by Oldfield Partners LLP which is authorised and regulated by the Financial Conduct Authority.

Portfolio manager timeline



Important information

This document is issued by Oldfield Partners LLP ("OP") which is authorised and regulated by the Financial Conduct Authority in the United Kingdom (the "FCA"). The investment products and services of OP are only available to persons who are Professional Clients for the purposes of the FCA's rules. They are not available to Retail Clients. OP has taken all reasonable care to ensure that the information contained in this document is accurate at the me of publication, however it does not make any guarantee as to the accuracy of the information provided. Comparison to the index where shown is or information only and should not be interpreted to mean that there is a correlation between the portfolio the time. While many of the thoughts expressed in this document are presented in a factual manner, the discussion reflects only OP's beliefs and opinions about the financial markets in which it invests and these beliefs and opinions are subject to change at any time.

The Overstone Fund PLC (the "Company") is an investment company with variable capital incorporated with limited liability in Ireland and is organised in the form of an umbrella Fund. The Company has been authorised by the Central Bank of Ireland (the "Central Bank") as an investment company pursuant to Part XIII of the Companies Act, 1990. Authorisation of the Company is not an endorsement or guarantee of the Company by the Central Bank. Authorisation of the Company by the Central Bank as to the creditworthiness or financial standing of the various parties to the scheme and the Central Bank shall not be liable by virtue of that authorisation or by reason of its exercise of the functions conferred on it by legislation in relation to this Company for any default of the Company.

The Company has been authorised by the Central Bank of Ireland as a Qualifying Investor Alternative Investment Fund ("AIF") pursuant to Chapter 2 of the Central Bank's AIF Rulebook. OP has been authorised and regulated by the FCA in the

U.K. as a full-scope U.K. Alternative Investment Fund Manager ("AIFM") pursuant to Part 2 of the Alternative Investment Fund Managers Regulations 2013 and acts as the external AIFM of the Company.

The Company is an open-ended investment company incorporated with limited liability under the laws of Ireland and is organised in the form of an umbrella fund with segregated liability between Funds. Its share capital may be divided into a number of Classes each representing interests in a Fund. The distribution of Prospectuses relating to Funds established by the Company is restricted in certain jurisdictions and accordingly it is the responsibility of any person or persons wishing to make an application for Shares to inform themselves of and to observe all applicable laws and regulations of any relevant jurisdiction.

United Kingdom: Funds established under the umbrella of the Company are not recognised collective investment schemes for the purposes of the Financial Services and Markets Act 2000 and the Funds may not be promoted to the general public. The Funds' Prospectuses may only be issued and the shares in the Funds may only be promoted in compliance with the Financial Services and Markets Act 2000 (promotion of Collective Investment Schemes) (Exemptions) Order 2001, as from time to time amended. Many of the protections provided by the United Kingdom's regulatory regime will not apply to investments in the Funds referred to in this communication including access to the Financial Ombudsman Service and the Financial Services Compensation Scheme.

United States: Shares in the Funds have not been and will not be registered under the Securities Act 1933 of the United States (as amended), the Investment Company Act (1940) or the securities laws of any of the States of the United States. Shares in the Funds may not be offered, sold or delivered directly or indirectly in the United States or to or for the account or benefit of any "US Person" as defined in Regulation S under the 1933 Act except pursuant to an exemption from, or in a transaction not subject to, the registration requirements of the 1933 Act and any applicable State laws.

Ireland: The Funds will not be marketed publicly in the Republic of Ireland without the prior approval in writing of the Central Bank. The Funds have not been approved by, and are not regulated by, the Central Bank of Ireland.

Canada: The Overstone Fund plc (Canadian Offering Memorandum) prospectus should be read in the context of and in conjunction with the Foreign Prospectus (together called the "Memorandum"). The offering in Canada of shares in the Funds is being made solely by the Memorandum and any decision to purchase shares in the Funds should be based solely on the information contained therein. No person has been authorised to give any information or to make any representations other than those contained in the Memorandum. The offering in Canada of shares in the Funds is being made solely to subscribers resident in the Provinces of Ontario, Québec, Nova Scotia, British Columbia and Alberta in reliance on exemptions from the prospectus and dealer registration requirements contained in applicable Canadian securities laws.

Australia: OP is exempt from the requirement to hold an Australian financial services licence under the Corporation Act in respect of financial services. OP is regulated by the Financial Conduct Authority under UK laws, which differ from Australian laws.

This document does not constitute an offer to buy or sell shares in the Funds. The offering materials of the Funds are the only authorised documents for offering of shares of the Funds. The offering materials may only be distributed in accordance with the laws and regulations of each appropriate jurisdiction in which any potential investor resides. In making a decision to invest in the Funds, prospective investors may not rely on the information in this document. Such information is subject to change and does not constitute all the information necessary to adequately evaluate the consequences of investing in the Funds are only intended for sophisticated investors and an investment in them presents certain risks which are more fully described in the offering materials under "Risk Factors". Nothing described herein is intended to imply that an investment in the Funds is "safe", "conservative", "risk free" or "risk averse". Investors are also reminded that past performance is not indicative of future performance and that they might not get back the amount that they originally invested. Investors in the UK are reminded that they will not benefit from the UK investors compensation scheme.

Nothing in these materials should be construed as a recommendation to invest in the Funds or as legal, regulatory, tax, accounting, investment or other advice. Potential investors in the Funds should seek their own independent financial advice. OP neither provides investment advice to, nor receives and transmits orders from, investors in the Funds nor does it carry on any other activities with or for such investors that constitute "MiFID or equivalent third country business" for the purposes of the FCA's rules. OP may provide advisory or other services relating to, and connected persons may take positions in, investments mentioned herein.

The information contained in this document is strictly confidential and is intended only for use of the person to whom OP has provided the material. No part of this report may be divulged to any other person, distributed, and/or reproduced without the prior written permission of OP.

The following is a brief summary of only some of the risk factors which may apply to each of the Funds: An investment in a Fund carries with it a significant degree of risk. The value of shares in the Funds may fall as well as rise and investors may not get back the amount originally invested. Accordingly, an investment in a Fund should only be made by persons who are able to bear the risk of loss of all the capital invested. The capital investment in a Fund involves investment risks, including possible loss of the amount invested. The capital return and income of a Fund are based on the capital appreciation and income on the investments it holds, less expenses incurred. Therefore, a Fund's return may be expected to fluctuate in response to changes in such capital appreciation or income. Currency Risk - Each Fund is denominated in either U.S. Dollars, Euro or Sterling but the investments of a Fund may be acquired in a wide range of currencies and this will create currency exposure. Political Risks - The value of a Fund's assets may be affected by uncertainties, such as political developments, changes in government policies, taxation and currency repatriation and restrictions on foreign investment in some of the countries in which the Funds may invest. Counterparty and Settlement Fishes - The Funds will be exposed to a credit risk on parties with whom it trades and may also bear the risk of settlement effault. In addition, market practices in relation to the settlement of transactions and the custody of assests could provide increased risks. Emerging Markets - Where a Fund invests in equities or securities of companies incorporated in or whose principal operations are based in emerging markets additional risks may be encountered. These include: (a) Currency Risk: the currencies in which investments are denominated may be unstable, may be subject to significant depreciation and may not be freely convertible; (b) Country Risk: the value of the Fund's assets may be affected by political, legal, economic and fiscal

The foregoing summary list of risk factors does not purport to be a complete enumeration or explanation of the risks involved in an investment in the Fund. Prospective investors must read the entire Offering Memorandum of the Company and consult with their own legal, tax and financial advisers before deciding to invest in a Fund.

Oldfield Partners LLP 11 Grosvenor Place London SW1X 7HH United Kingdom Partnership No. OC309959.